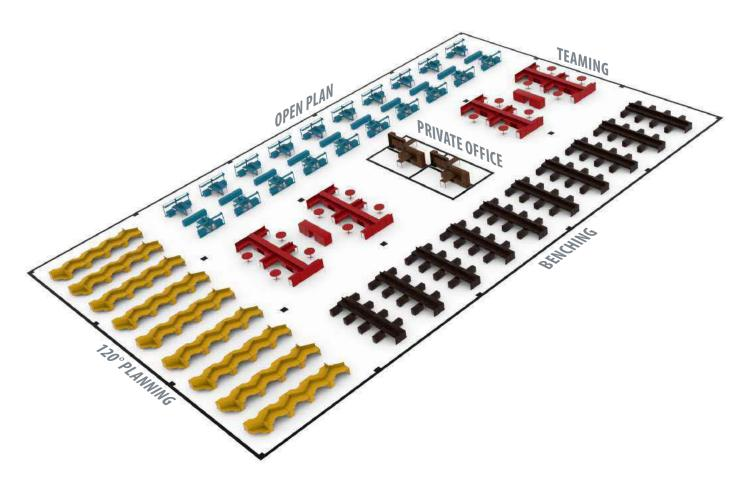


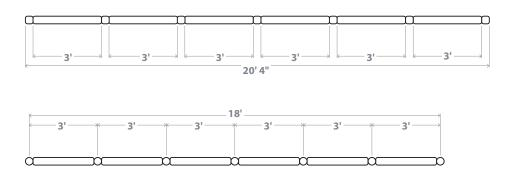
```
))))))))))))))))))))))))))))))))))
))))))))))))))))
0000000000000
 22222222
000000000000
```



VERSATILITY

Equity, one of the most versatile products on the market, is designed to accommodate every possible office setting. Panel based 120-degree planning options help reduce ambient noise and provide privacy. Low horizons in benching spaces bring in more natural light. Impromptu meeting areas allow co-workers to collaborate more freely and frequently. An open plan with mobile tables and seated height storage provides flexible working conditions for those who need movement. Even private offices feature panel-less Equity products with laminate front case goods. No matter the working environment, no matter the demands, Equity fits your needs.





CENTERLINE MODULARITY

is at the heart of the Equity system. Each panel is joined together using a universal, cylindrical, steel post connector. Centerline dimensioning is the incorporation of the connector into the width of the panel.

Other panel systems are designed without the panel connector incorporated into the panel width. Therefore, the system requires a specific connector to be added at every "L", "T", "X" intersection of panels. These dedicated connectors add thickness at panel connections making the system "grow" or "creep" as a floor plan is created.

With Equity, regardless of the configuration of panels, the system does not "creep" in linear dimension. As a floor plan is created, Equity is consistent and predictable. It is easy to plan workstations, aisles, file banks, walls and meeting spaces, because the centerline design stays "on grid" like the other building subsystems.

Drawing a layout with Equity is as easy as doing a block plan on graph paper because of the predictability of the Equity connector. No matter how many twists and turns, Equity always keeps a consistent, true dimension.

BENEFITS OF CENTERLINE MODULARITY

- Efficient space utilization
- Ease of design, specification and ordering
- Ease of installation and reconfiguration
- Reduced inventory costs
- Improved facility support
- Less downtime

SLENDER PANELS

A typical panel is 4 inches thick. Equity's panels are a mere 1.5 inches thick, yet more durable than most systems. Let's compare a 6-foot Equity panel run vs a standard 6-foot panel run. A 6-foot Equity panel run only takes up 0.75 sqft of floor space while a standard 6-foot panel run takes up 2 sqft of floor space. That's a 1.25 sqft saving just by using one Equity 6-foot panel run over a standard 6-foot panel run.

1.5" \(\frac{1}{2}\)

CENTERLINE MODULARITY + SLENDER PANELS = MORE WORKSTATIONS



Equity Systems Furniture



Neutral Posture Equity for Collaborative Teamwork

Shared office spaces need heads down, focused work areas, storage islands and common meeting areas. Equity panel heights can define each of these spaces. 42-inch panel height provides seated visual access

between stations. While 49- and 54-inch panels offer limited visual seated privacy. For limited stand-up privacy, 61- and 66-inch panel heights are an ideal solution.













COUNTER CAPSCounter caps provide transaction areas between workstations.



FUNCTIONAL STORAGE Storage islands double as impromptu work areas.



COLLABORATIONWork independently or collaborate together as a team.






Equity for the Open Office Space

As walls come down, work environments change. More natural light, communication and flexibility are all important in today's workplace. Maximizing space without interfering with workflow is what Equity does best.

When designing for open plans, look to Neutral Posture's custom finish program to easily specify any RAL powder coat color, any Wilsonart laminate and an extensive selection of carded and graded-in panel and seating fabrics.











ALL METAL STORAGE

Credenza drawers provide a sense of modern elegance to collaborative spaces.



THE POWER OF FLEXIBILITY

Quickly and easily reconfigure your space utilizing mobile tables.



OPEN FRAME PANELS

Open frame panels provide structure while maximizing the available natural light.





Cubicles for a Customer Service Call Center

Call centers can be designed to engage the user both functionally and visually. Using a cockpit-shaped worksurface allows more comfortable interaction with technology while maintaining a clean, crisp look.

The Equity 120° worksurface allows staggered site lines in each benching workstation, encouraging users to feel connected to their co-workers while still maintaining their personal space.











STAGGERED SIGHT LINES 120° planning gives a sense of more personal space in a

benching environment.



PED LOCKERSecurely store your personal items conveniently within reach.



PANEL SUPPORTED BENCHUnique integrated lounge seating supports up to 600lbs.





Systems Furniture for Modular Private Offices

Equity transitions between open plan and private offices, wall-mounted and free standing, all using the same components. It's a timeless and flexible solution that allows you to maximize your investment. For the executive office, use Neutral Posture's custom finishes program to create a sophisticated, blended look that's either contemporary or traditional, or elements of both.

















IMPRESSIVE POWER
The Ashley Duo houses 2
AC outlets and dual 2.1 amp
USB ports.



AESTHETIC VERSATILITYComplement any interior with numerous paint and laminate options available.



CONTINUITY OF DESIGN

Mimicking Equity's posts, the tapered legs bring consistency to the overall aesthetic.







Equity Workstations for Space Maximization

The world of mobile workers has decreased the need for large office spaces. Maximizing precious real estate is now the norm for most companies and is a core strength of Equity center-line modularity.

With efficient use of space, simplified planning and reduced reconfiguration time, Equity offers cost-effective solutions that support the touch and go approach to today's work environments.















SEATED HEIGHT STORAGEThis multi-functional storage solution promotes impromptu interactions.



STACK-ON INSERTAdd a bit of privacy without losing the open office collaboration.



KEEP YOUR DESK CLEARStay organized and keep your worksurface clear of clutter.





Sit Stand Desks with Equity Systems

Looking to incorporate a healthier way to work by embracing the sit/ stand revolution? Neutral Posture has numerous solutions to incorporate healthy movement into your workday.

Benefits of Using a Sit/Stand Workstation

- Reduce the risk of heart disease by nearly 30%
- Reduce the risk of diabetes by 94%
- Reduce the risk of stroke by 20%
- Lose up to 20 lbs in a year















ELECTRIC HEIGHT ADJUSTABLE Let your desk do the lifting for you.



PNEUMATIC PANEL SUPPORTED Smoothly transition between sitting and standing without losing floor surface.



PERFORATED INSERT PANELSCreate an airy open office while still maintaining privacy.



StandUp® A1

StandUp® X1




Standard Paint Finishes




RAL Color System (upcharges apply)




Wilsonart® Laminate



Knoll Equity Grade A Panel Fabric Options



Sky (F1206-1052)



Equity Systems Furniture

888.442.8242